PAGE 1

SALLING GROUP / SAFETY IN CHILDRENS WEAR

PAGE 1	INDEX / GENERAL
PAGE 2	HATS / ZIPPER PULLER
PAGE 3	JACKETS / HOODS
PAGE 4	BOTTOMS - FRONT SIDE
PAGE 5	TOPS
PAGE 6	DRESSES / BOWS / SASHES - FRONT SIDE
PAGE 7	DRESSES / SASHES - BACK SIDE
PAGE 8	DECORATIVE TRIM
PAGE 9	FRINGE
PAGE 10	KNOTS

GENERAL

The purpose of this instruction is to ensure safety in all our childrens wear.

Supplier is responsible to make all products compliant with:

General Product Safety Directive, CEN/TR 16792 and Safety of children's clothing EN 14682 Safety of children's clothing CEN/TR 17376 Safety of children's clothing

Size range for Salling Group:

MINI: from birth to size 92 cm

KIDS: from size 98 cm to size 140 cm

JUNIOR: from size 134 cm to size 170 cm

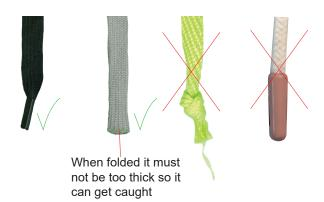
String ends:

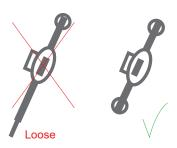
String ends must be with a shoelace end or folded so it is not too thick and fastened

- must be secured to prevent fraying.

Never use a knot, pearls or other 3D effects that can cause choking hazard.

Ends may not ravel so the total length of the string will increase in size.





Toggles:

Strings in toggles shall not have any free ends

Fixed loops:

E.g. hanger loops, belts or fixed bows which protrude from garment, must be no longer than 7,5 cm in circumference.

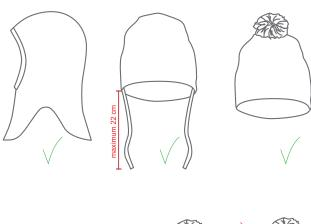
Drawstrings:

When drawstrings is permitted, they must be attached at least at one point center back with E.g. a bar tack

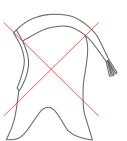
If the hat has any decorative trimming e.g. pompom, there may not be anything around the chin. (Due to danger of suffocation and the the child can not get caught)

No "3D effects" that can get caught at string ends.

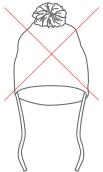
Maximum string length = 22 cm



Pompoms must be bigger than 3,2 cm in diameter.
And maximum 7,5 cm in diameter.







Scarfs, tubes and the like - be aware of the following:

Must NOT be loose knitted/crocheted Must NOT have hanging frays, pompoms, or the like Tubes must fit close to neck when wearing

Zipper puller:

Zipper pullers are allowed if they are no longer than 7,5 cm incl embellishment and have no 3D ends. The pullers must be flat, fully sewn or be with split ends.

Knots or any kind of 3D ends are not allowed. Loop is alloved if circumference is max 7,5 cm.









Note: please see page 1 for string ends

Hood Mini and Kids:

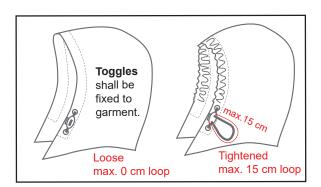
Not law - rule for Salling Group. Hood must be detachable. If fur trim at edge, the band must be detachable with press buttons or zipper. No closure under chin.

Hood Junior:

or any 3D shape.

Maximum length = 14 cm minimum width = 2 cm

There may be no cords or straps at back or at the side of the hood if it's not detachable. But if it is detachable then you can add strings and straps at max 7,5 cm.



Decorated hoods for suits or tops

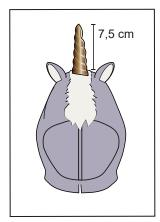
can have ears or horn etc. if it's made

in fabric and not cords.

Max length of 7,5cm

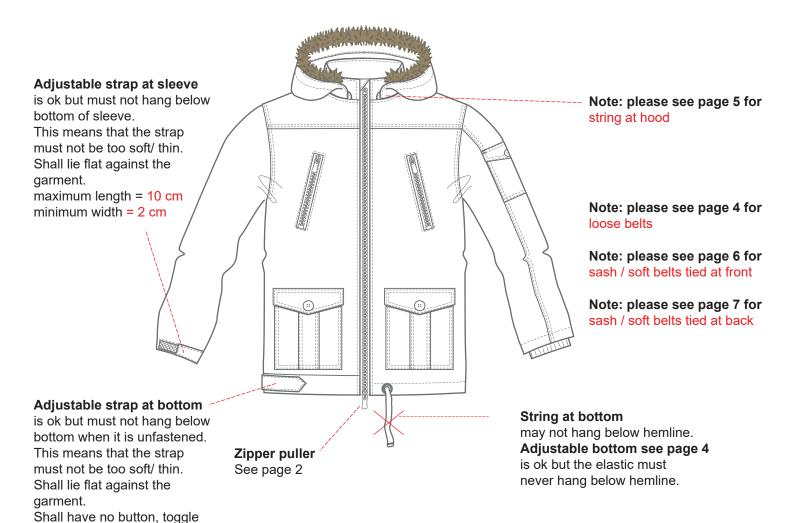
Not able to be tied together.

No 3D ends.



Adjustable strap with velcro MINI, KIDS, JUNIOR

Adjustable strap with velcro is allowed, maximum length 7,5 cm
No button, toggle or buckle on free ends



PAGE 4

SALLING GROUP / SAFETY IN CHILDRENS WEAR

Functionel string length for MINI styles: Salling Group rule when cord hang loose from exithole

Size: 62+68+74: 10 cm Size: 80+86+92: 12 cm Functionel string length for

KIDS and JUNIOR styles: Salling Group rule

when cord hang loose from exithole

Size: 98+104+110+116: 14 cm Size: 22+128+134+140: 16 cm

Size: 146+152+158: 18 cm Size: 164+170: 20 cm Backside:

Straps: max length 7,5 cm No toggle, buckle or 3D

Functionel string length at waist

not elastic.
maximum string length
measured from "exithole":
when waist is loose = 20 cm
when waist is tightened
to normal use = 28 cm

Decorative string length at waist

not elastic.
maximum string length
measured from "exithole":
when waist is loose = 14 cm
when waist is tightened
to normal use = 28 cm

Note: please see / page 1 for string ends

Zipper at bottom

is ok as long as the zipper puller does not hang below hemline.

Adjustable waist and string

must be fastened center back.

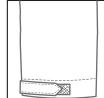
Beltloops

maximum length = 7,5 cm must lay flat

Adjustable strap at bottom

is ok but must not hang below bottom when the strap is unfastened.

This means that the strap must not be too soft/ thin. Shall lie flat to garment. Maximum length = 14 cm minimum width = 2 cm



Stirrups

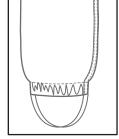
"elastic band to go around foot"

is ok



WWWW.

Adjustable bottom is ok but the elastic must never hang below.

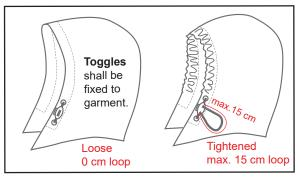


Adjustable bottom must be placed on the inside of the garment

Adjustable bottom: When bottom is tightened loop only in use when loop w. snap bottom is button --tightened stringstopper loop - one may not be able string lead to be removed through from string. string stopper evelet elastic string

Adjustable bottom:

When bottom is loose loop only in use when loop w. snap bottom is button · tightened stringstopper loop - one may not be able string lead to be removed through from string. string stopper evelet elastic string



String at hood JUNIOR

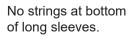
Drawstring with free ends = not permitted Functional cord is ok, but maximum length 7,5 cm. Decorative cord + embellishment = maximum length 7,5 cm No elastic strings allowed

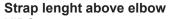
String at hood MINI, KIDS: no strings!

String length

not elastic.

Strings are allowed on short sleeves (above elbow) Maximum string length:
MINI / KIDS = 7,5 cm
JUNIOR = 14 cm
No "3D effects" that can get caught at ends.





KIDS: max 7,5 cm JUNIOR: max 14 cm

Strap for fold up maximum length = 14 cm

Adjustable strap at sleeve is ok but may not hang below bottom of sleeve when it is open.

This means that the strap may not be too soft/ thin.

Minimum width = 2 cm

Maximum length = 10 cm





Zipper puller

See page 2

Mini Kids Junior

MINI/ KIDS: strap must be fastened at fold, so the length does not get more than 7,5 cm

JUNIOR: the middle / center of the strap must be above elbow.

Straps must be placed so they never hang below bottom of sleeve when they are unfolded.

Note:

Please see page 1 for string ends

Halterneck

No tie strings or loose ends are allowed.

Clip fastenings is acceptable.
Adjustment with ring and slider is allowed if the strap and loop lie flat to the body.
Click closure allowed, if it lies flat to body.
Elastic inside is allowed.

Shoulder straps

Must lie flat to body.
Clip fastening is acceptable.
Elastic allowed.

No tie strings are allowed.

Shoulder straps with free ends, when worn MINI + KIDS = 0 cm long free ends JUNIOR = 14 cm long free ends

Sash / soft belts at front or side of garment

Must be attached with bartack at Center Back.

Width = minimum 3 cm Maximum length measured from where the belt is to be tied = maximum 36 cm

Fixed loops

Loops that lie flat to body may be 7,5 cm in length. E.g. beltloops. Loops that go out from body may be 7,5 cm in circumference. E.g. bows.

Functionel bows and strings

maximum 36 cm

with ring and slider
Use of clips or fastening of two
cords is acceptable - only if
there are no free ends of the cord
when garment is worn.
Straps must lie flat to body.

Decorative cord / strings (MINI + KIDS)

may not be elastic.

maximum cord / string length = 7,5 cm no button, knot, toggle, buckle, or 3D embellishment on free ends are allowed.

Shall not cross or be placed so they can be tied across throat

Decorative bows

may not be elastic.
maximum cord / string length = 7,5 cm
maximum loop length = 7,5 cm
no button, knot, toggle, buckle, or 3D
embellishment on free ends
are allowed.

Fastened so it is not possible to untighten the bow



String length on dresses

not elastic

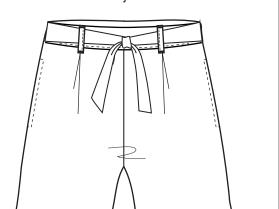
measured from "exithole" when waist is loose = 14 cm Length is for both functionel and decorative cords.

String length

No strings below bottom.



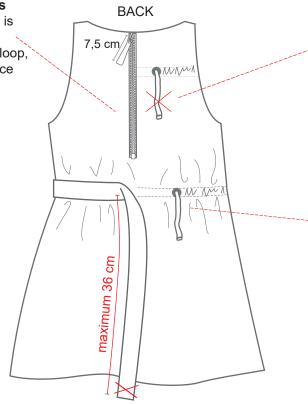
Same rules as for dresses. Min. 3 cm wide and max 36 cm from CF join.



Note: please see page 1 for string ends

MINI, KIDS & JUNIOR

Zipper at CB of dress Zipperpuller at 7,5 cm is allowed on zipper. If the extra puller has loop, then max circumference is maximum 7,5 cm



Strings at back of garment

Neck and chest area: No decorative cords are allowed at the upper chest area / or neck area.

Strings at back of garment

Waist area:

No drawstrings or functional cords may be attached from the back.

Decorative cord is allowed in maximum length 7,5 cm incl adjustable tabs No knots, toggle or 3D ends.

Sash / soft belts at back of garment

Loose belts or attached belts width = minimum 3 cm
Length from where the belt is to be tied = maximum 36 cm
Length from where the belt hangs loose or where it is tied.

= must never hang below bottom hem

USE OF DECORATIVE TRIM FOR SIZE 0 - 98CM

MINI: from birth to size 98cm

Special rules for small children under 3 years because of choking hazard.

At Salling Group size 98cm is the smallest size for the KIDS range, and below rules must be followed for that size.

If it's not possible to follow the rules, then the size 98cm must be removed from the assortment.

SEQUINS / STUDS / BEADS









Must withstand a pull of 50 newton - if max 6mm Must withstand a pull of 90 newton - if more than 6mm

POMPOMS

Must withstand a pull of 50 newton - soft. Must withstand a pull of 90 newton - with hard center.

SEQUINS

Never use sequins for MINI styles. (Salling Group rule)

Seguins must be fastened at 3-4 points when used for size 98 or 98/104

Sequins decorations that are not possible to fasten at 3-4 points must eg be made as glitter/foil/high rubber print for size 98 or 98/104. For knitwear sequins decoration can be made as jaquard knit pattern.

STUDS / BEADS

Never use studs/beads for MINI styles. (Salling Group rule)

Studs/beads decorations must eg be made as glitter/foil/high rubber print for size 98 or 98/104.

EXAMPLES OF ALTERNATIVE DECORATION SOLUTIONS:



SEQUINS ON A STRING FIXED AT 3 POINTS EACH SEQUIN

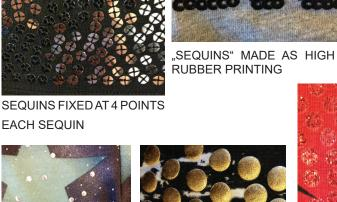


SEQUINS ON MESH FASTENED AT 3 POINTS EACH



FOIL PRINTING







"HIGH FOIL" FOIL WITH RUBBER LAYER UNDERNEATH



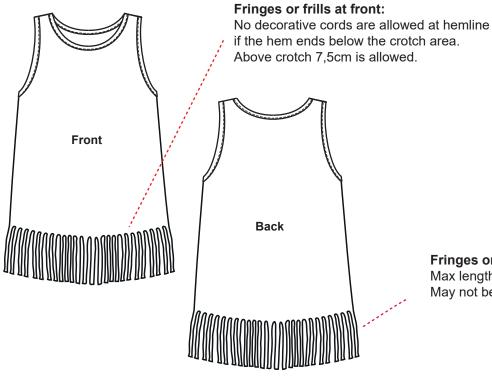
GLITTER PRINTING



GLITTER PRINTED "SEQUINS"

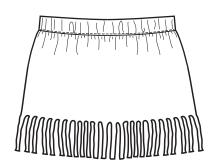


FOIL PRINT ON KNIT



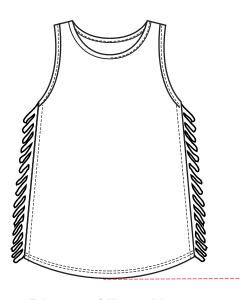
Fringes or frills at back:

Max length at 2cm May not be able to extend.



Fringes or frills:

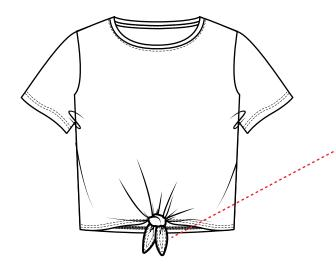
Max length 2cm on skirts and dress hem is allowed.



Hemline.

Fringes or frills at side:

Max length at 2cm ia allowed.



Knots at front:

Knots are allowed at hemline if tiestring does not end below crotch.

Tie strings to be as short as possible.

Length of straps to tie:

Max length from valley to tip 7,5cm Measure as below.

